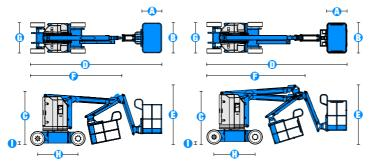
# **SELF-PROPELLED ARTICULATING BOOMS** Z<sup>™</sup>-30/20N & Z<sup>™</sup>-30/20N RJ



# **Specifications**



MODELS	Z™-30/20N		Z™-30/20N RJ	
MEASUREMENTS	US	Metric	US	Metric
Working height maximum*	36 ft	11.14 m	35 ft 2 in	10.89 m
Platform height maximum	30 ft	9.14 m	29 ft 2 in	8.89 m
Horizontal reach maximum	21 ft 5 in	6.53 m	20 ft 6 in	6.25 m
Up and over clearance maximum	12 ft 8 in	3.86 m	12 ft 8 in	3.86 m
Platform length	2 ft 6 in	.76 m	2 ft 6 in	.76 m
Platform width	3 ft 10 in	1.17 m	3 ft 10 in	1.17 m
G Height - stowed	6 ft 6.5 in	2 m	6 ft 6.5 in	2 m
D Length - stowed	16 ft 9 in	5.11 m	17 ft 5 in	5.31 m
3 Storage height	6 ft 10 in	2.08 m	7 ft 4 in	2.24 m
🕞 Storage length	11 ft 6 in	3.5 m	12 ft	3.66 m
(i) Width	3 ft 11 in	1.19 m	3 ft 11 in	1.19 m
(1) Wheelbase	5 ft 3 in	1.60 m	5 ft 3 in	1.60 m
Ground clearance - center	3.5 in	.09 m	3.5 in	.09 m

PRODUCTIVITY					
THODOGHVIII					
Lift capacity	500 lbs	227 kg	500 lbs	227 kg	
Platform rotation	180°		180°		
Vertical jib rotation	139°		139°		
Horizontal jib rotation	_		200°		
Turntable rotation	355° non-conti	355° non-continuous		355° non-continuous	
Turntable tailswing	zero		zero		
Drive speed - stowed	3.0 mph	4.8 km/h	3.0 mph	4.8 km/h	
Drive speed - raised**	0.68 mph	1.1 km/h	0.68 mph	1.1 km/h	
Gradeability - stowed***	35%		35%		
Turning radius - inside	5 ft 5 in	1.65 m	5 ft 5 in	1.65 m	
Turning radius - outside	10 ft 7 in	3.23 m	10 ft 7 in	3.23 m	
Controls	24 V DC propor	24 V DC proportional		24 V DC proportional	
Tires - solid non-marking	22x7x17.75 in	.56x.18x.45 m	22x7x17.75 in	.56x.18x.45 m	

POWER					
Power source	,	48 V DC (eight 6 V batteries 350 Ah capacity)		48 V DC (eight 6 V batteries 350 Ah capacity)	
Auxiliary power unit	24 V DC	' ''		24 V DC	
Hydraulic tank capacity	4 gal	15.1 L	4 gal	15.1 L	

WEIGHT****				
	14,170 lbs	6,427 kg	14,220 lbs	6,450 kg

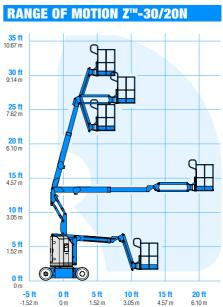
#### STANDARDS COMPLIANCE ANSI A92.5, CSA B354.4, CE Compliance, AS 1418.10

- \* The metric equivalent of working height adds 2 m to platform height. U.S. adds 6 ft to platform height.

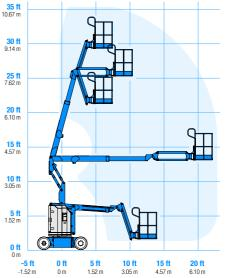
  \*\*In lift mode \*(platform raised), the machine is designed to operated on firm, level surfaces only.

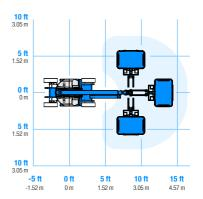
  \*\*\*\* Gradeability applies to driving on slopes. See operator's manual for details regarding slope ratings.

  \*\*\*\*\* Weight will vary depending on options and/or country standards.



# RANGE OF MOTION Z™-30/20N RJ





# SELF-PROPELLED ARTICULATING BOOMS Z™-30/20N & Z™-30/20N RJ

## **Features**

# EASILY CONFIGURED TO MEET YOUR NEEDS

#### **PLATFORM**

• Steel 3 ft 10 in (1.17 m) (standard)

#### **JIB OPTIONS**

- 4 ft (1.22 m) jib boom
- 4 ft (1.22 m) horizontal rotating jib boom

#### **POWER**

• 48 V DC power source

#### DRIVE

• 2WD

#### **TIRE**

• Solid rubber non-marking

## STANDARD FEATURES

#### **MEASUREMENTS**

#### ZTM-30/20N

- 36 ft (11.14 m) working height
- 21 ft 5 in (6.53 m) horizontal reach
- 12 ft 8 in (3.86 m) up and over clearance
- Up to 500 lb (227 kg) lift capacity

#### Z™-30/20N RJ

- 35 ft 2 in (10.89 m) working height
- 20 ft 6 in (6.25 m) horizontal reach
- 12 ft 8 in (3.86 m) up and over clearance
- Up to 500 lb (227 kg) lift capacity

#### **PRODUCTIVITY**

- 4 ft (1.22 m) jib boom with 139° working range
- Self-leveling platform
- Hydraulic platform rotation
- Fully proportional controls
- Drive enable
- AC power cord to platform
- Horn
- Hour meter
- Tilt alarm
- 355° non-continuous turntable rotation
- · Zero tailswing and front arm swing
- Sep-Ex drive system

#### **POWER**

- 48 V DC deep cycle battery pack
- 24 V DC auxiliary power
- 25 Amp 48 V battery charger

## **OPTIONS & ACCESSORIES**

#### **PRODUCTIVITY**

- Platform swing gate
- Half-mesh platform inserts with swing gate
- · Air line to platform
- Deluxe aircraft protection package (Z30N only)
- Tool tray
- Fluorescent tube caddy
- Pipe cradle (pair)
- Alarm package
- Platform work lights
- · Lockable platform control box covers

#### **POWER**

- EE UL583 Fire Protection rating
- Battery charge indicator (BCI)
- Low voltage interrupt with BCI
- 800 watts inverter
- Retained key selector switch

## **Genie United States**

18340 NE 76th Street P.O. Box 97030 Redmond, Washington 98073-9730

Telephone **(425) 881-1800**Toll Free in USA/Canada **800-536-1800**Fax (425) 883-3475

#### **Genie Europe**

The Maltings Wharf Road Grantham NG31 6BH U.K.

Telephone **+44 (0)1476 584333** Fax +44 (0)1476 584334 Email: infoeurope@genieind.com

**Distributed By:** 

Effective Date: July, 2007. Product specifications and prices are subject to change without notice or obligation. The photographs and/or drawings in this document are for illustrative purposes only. Refer to the appropriate Operator's Manual for instructions on the proper use of this equipment. Failure to follow the appropriate Operator's Manual when using our equipment or to otherwise act irresponsibly may result in serious injury or death. The only warranty applicable to our equipment is the standard written warranty applicable to the particular product and sale and we make no other warranty, express or implied. Products and services listed may be trademarks, service marks or trade-names of Terex Corporation, Genie Industries, Inc. and/or their subsidiaries in the U.S.A. and many other countries and all rights are reserved. Terex® is a Registered Trademark of Terex Corporation in the U.S.A. and many other countries. Genie is a Terex Company. Copyright © 2007 Terex Corporation.

Z30NRJ 3.5K 0707H. Part No. 109357 www.genieindustries.com

ERROR: ioerror
OFFENDING COMMAND: %image\_file\_continue

### STACK:

- -mark--savelevel-
- -mark-
- -savelevel-